

4700 W. 160th St. Cleveland, Ohio 44135 Ph: (800) 321-9532 Fax: (800) 321-9535 www.oatey.com

74000 Series PVC Adjustable General Purpose Cleanout PVC Barrel With 6" Round Cover With Square Ring

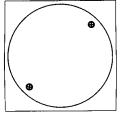


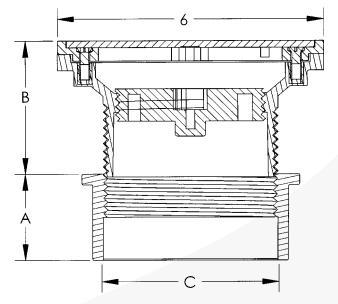
Job Reference

SUBMITTAL SPECIFICATION

Engineering Specification: Oatey adjustable general purpose cleanouts are used for general service in restaurants, restrooms and other commercial applications where traffic is expected. Barrel assembly is completely adjustable to meet the finished floor height.







(All dimensions in inches)

- Barrel diameter is 3-1/2 in. IPS thread.
- Primer tap knock-out is 1/2 in. FIP thread.

	Dimensional Data			
	Α	В	С	
3 in.	4.75 in.	1.25 – 2.75 in.	3 in. Hub, 4 in. Pipe	
4 in.	5.00 in.	1.25 – 2.75 in.	4 in. Pipe	
4 in.	2.00 in.	1.25 – 2.75 in.	4 in. Hub	

^{*3} in. plug included in barrel.

Cover Properties				
Finish	Load*			
Brass	Medium			
Nickel	Medium			
Chrome	Medium			

^{*}Load is defined by ASME A112.21.1M. Light Duty – Safe live load under 2000 lbs. Medium Duty – Safe live load between 2000 lbs. and 4999 lbs.

✓	Socket Size (C)	Base Material	Cover Finish	Part Number
	3 or 4 in. Pipe Fit	PVC	Brass	74147
	3 or 4 in. Pipe Fit	PVC	Nickel	74177
	3 or 4 in. Pipe Fit	PVC	Chrome	74207
	4 in. Pipe Fit	PVC	Brass	74148
	4 in. Pipe Fit	PVC	Nickel	74178
	4 in. Pipe Fit	PVC	Chrome	74208
	4 in. Hub Fit	PVC	Brass	74149
	4 in. Hub Fit	PVC	Nickel	74179
	4 in. Hub Fit	PVC	Chrome	74209



4700 W. 160th St. Cleveland, Ohio 44135 Ph: (800) 321-9532 Fax: (800) 321-9535 www.oatey.com

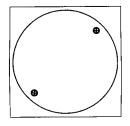
84000 Series ABS Adjustable General Purpose Cleanout PVC Barrel With 6" Round Cover With Square Ring

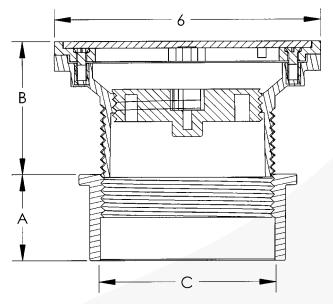
SUBMITTAL SPECIFICATION

Engineering Specification: Oatey adjustable general purpose cleanouts are used for general service in restaurants, restrooms and other commercial applications where traffic is expected. Barrel assembly is completely adjustable to meet the finished floor height.

Job Reference







(All dimensions in inches)

- · Barrel diameter is 3-1/2 in. IPS thread.
- Primer tap knock-out is 1/2 in. FIP thread.

		Dimensional Data		
		Α	В	С
	3 in.	4.75 in.	1.25 – 2.75 in.	3 in. Hub, 4 in. Pi
	4 in.	5.00 in.	1.25 – 2.75 in.	4 in. Pipe
	4 in.	2.00 in.	1.25 – 2.75 in.	4 in. Hub
	*3 in. pl	ug included in barrel.		

Cover Properties			
Finish	Load*		
Brass	Medium		
Nickel	Medium		
Chrome	Medium		

^{*}Load is defined by ASME A112.21.1M. Light Duty - Safe live load under 2000 lbs. Medium Duty - Safe live load between 2000 lbs. and 4999 lbs.

✓	Socket Size (C)	Base Material	Cover Finish	Part Number
	3 or 4 in. Pipe Fit	ABS	Brass	84147
	3 or 4 in. Pipe Fit	ABS	Nickel	84177
	3 or 4 in. Pipe Fit	ABS	Chrome	84207
	4 in. Pipe Fit	ABS	Brass	84148
	4 in. Pipe Fit	ABS	Nickel	84178
	4 in. Pipe Fit	ABS	Chrome	84208
	4 in. Hub Fit	ABS	Brass	84149
	4 in. Hub Fit	ABS	Nickel	84179
	4 in. Hub Fit	ABS	Chrome	84209